




# Compress 7001i Installer guide

Flexible, future-proofed heating



# Compress 7001i AW Flexible, future-proofed heating

Low maintenance, low carbon, and low energy – the CS7001i is designed to be a favourite among installers and homeowners alike.

With everything you'd expect from Bosch quality design, the CS7001i is a high efficiency, semi monobloc heat pump with a raft of smart features suitable for small to medium homes, in renovation or new build projects.







## Why install the Compress 7001i AW?



#### **Quiet quality**

Quiet Mark certified from just 39dB



**Efficient** 

A+++ rated heating<sup>^</sup>



#### **Powerful**

Flexible outputs for diverse homes



#### **Simple**

Easy-to-use temperature controls



#### **Bosch quality**

Top quality design guaranteed



#### Responsible

Lower carbon home heating

## Air to water

# Quiet, powerful and simple to use



Neighbour and neighbourhood friendly, the CS7001i is Quiet Mark certified. With a sleek design and low running volume, this unobtrusive heat pump will be a fast favourite for forward-thinking homes.

And with power outputs from 5kW - 17kW, you've got a solution up your sleeve, whatever the shape and size of the property.



## Why choose Worcester Bosch?



### Tried and tested

With over 15 years of expertise, Bosch is an established leader in heat pumps.



Training and support to go from newbie to expert.



### **End-to-end support**

We've got your back - with marketing, technical, and design teams always on-hand.

# Simple to install

# Easy to control



## Simple indoor unit

All essential system components in one place, including expansion vessel, pump, valves.



## **Ultra-quiet**

The CS7001i is Quiet Mark certified. To maximise peace and tranquility around the home.



# Pre-configured indoor unit

For quick and easy installation with a built in multi-functional back up electric booster for heating and hot water.

## **High performance**

Delivering seasonal coefficient of performance SCOP of 4.61 (MCS figures) at 35° on the 7kW model and is A+++ rated so can be relied upon to deliver home comfort in even the coldest of temperatures.





### **Connected and easy**

HPC 410 control integrated within the indoor unit, so customers can simply control their heat pump. For extra comfort, the CR10H room controller is also available.

## **Hello hybrid heating**

Bring boilers and heat pumps together with the hybrid unit that can be coupled with our 4-9kW outdoor units.






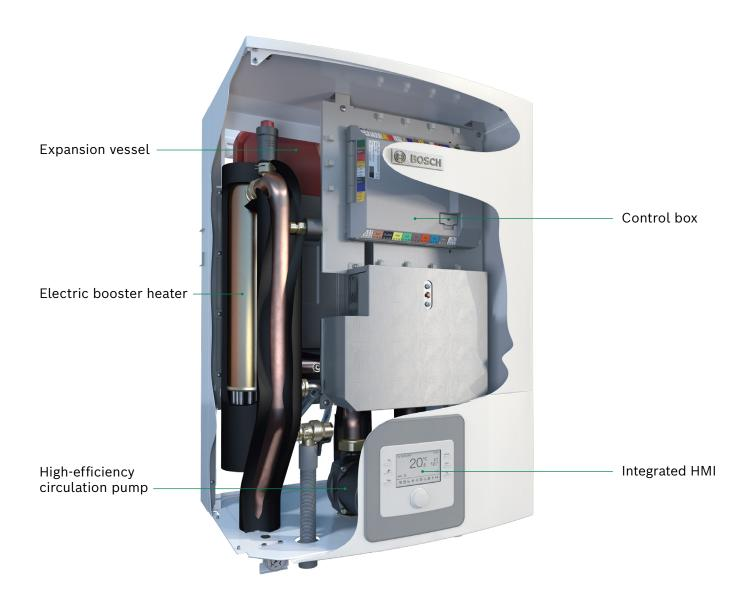


# Outdoor unit **The inside story**




# Indoor unit The inside story





# Indoor unit (Hybrid)





# **System options**

Flexible and future ready, the CS7001i is available in 3 setups: a standalone heat pump, a hybrid with combi, or hybrid with system boiler.

### **Heat pump system**



## Hybrid system - with combi boiler\*

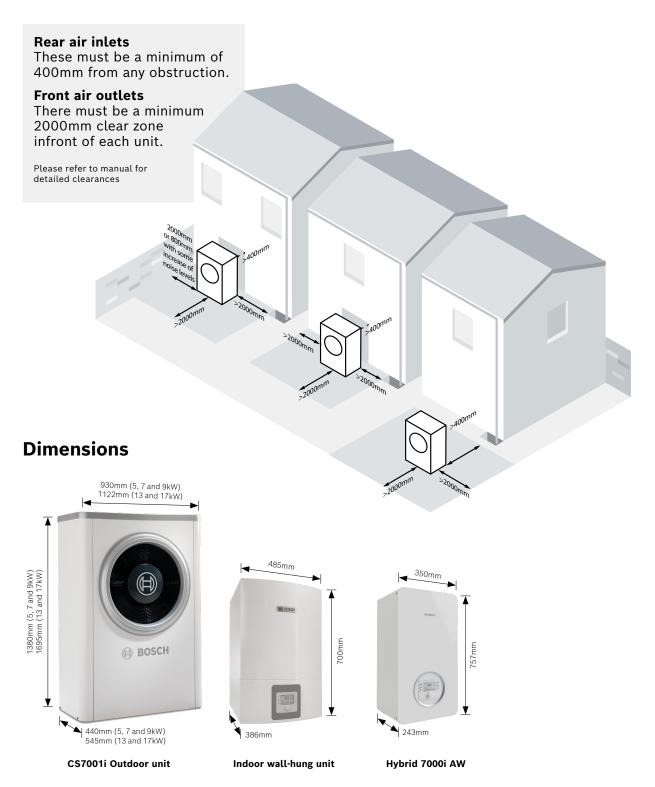


## Hybrid system - with gas system boiler\*\*



## **Clearances**

The illustrations below show some possible system configurations and the necessary minimum clearances.



For further information and support, please contact:

#### Technical Helpline:

Tel: 0330 123 3366

Email: technical-advice@uk.bosch.com

# **Key information**

#### **Outdoor unit**

Model		5kW	7kW	9kW	13kW	17kW
Part number		8 738 210 255	8 738 210 256	8 738 210 257	8 738 602 089	8 738 601 998
Dimensions	Width	930mm	930mm	930mm	1122mm	1122mm
	Height	1380mm	1380mm	1380mm	1695mm	1695mm
	Depth	440mm	440mm	440mm	545mm	545mm
Cubic dimens	sions	0.565m <sup>3</sup>	0.565m <sup>3</sup>	$0.565  \text{m}^3$	1.036m³	1.036m³
Weight		106kg	107kg	114kg	182kg	193kg

## **Indoor unit**

Model		5-9kW	13-17kW
Part number		8 733 602 107	8 733 602 108
Dimensions	Width	485mm	485mm
	Height	700mm	700mm
	Depth	386mm	386mm
Weight		32kg	32kg

## **Hybrid unit**

Model		Hybrid AWS
Part number		8 732 948 754
Dimensions	Width	350mm
	Height	706mm
	Depth	246mm
Weight		18kg

### **Tower unit**

Model		5-9kW	13-17kW
Part number		8 738 212 649	8 738 212 650
Dimensions	Width	600mm	600mm
	Height	1800mm	1800mm
	Depth	650mm	650mm
Weight		145kg	150kg

## **Siting information**

Indoor unit - clearances

Front: 800mm Left/Right: 50mm Top: 550mm

**Hybrid unit – clearances** 

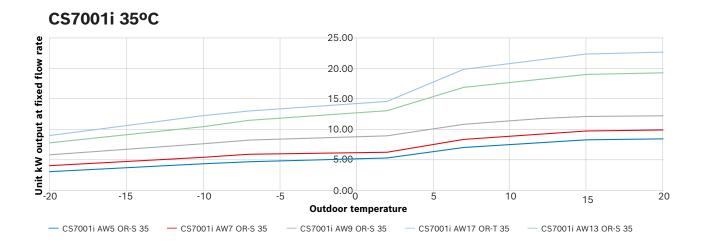
Front: 800mm Left/Right: 100mm Top: 550mm

**Tower unit - clearances** 

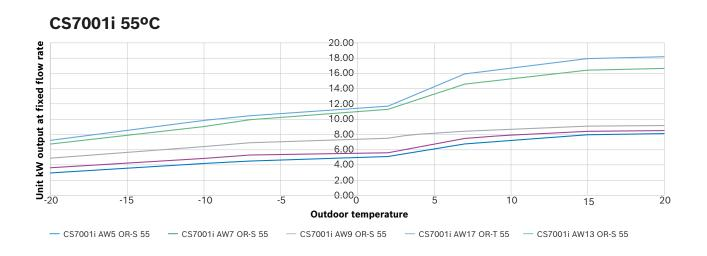
Front: 800mm Left/Right: 50mm Top: 400mm

# **Heating performance**

These graphs explain the output performance variations of each CS7001i output. They show the water temperature achievable in radiators in relation to the outdoor temperature. This information will help you to select the most appropriate model for your customer's home.

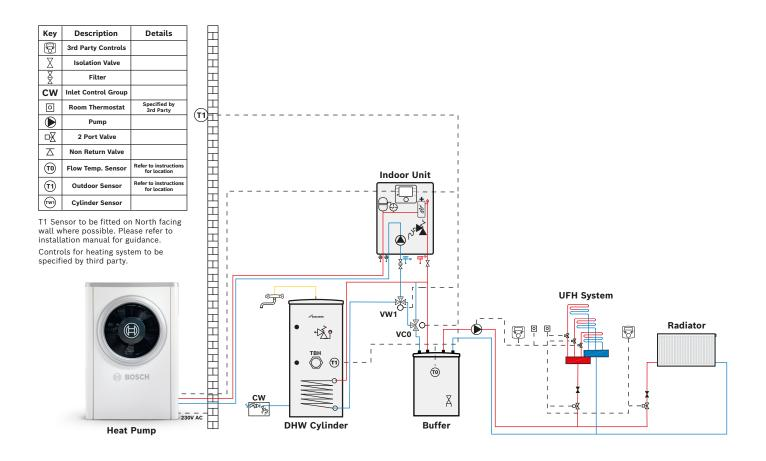


#### CS7001i 45°C 25.00 Unit kW output at fixed flow rate 20.00 15.00 10.00 0.00 -15 -10 10 20 15 **Outdoor temperature** - CS7001i AW5 OR-S 45 - CS7001i AW7 OR-S 45 CS7001i AW9 OR-S 45 — CS7001i AW17 OR-T 45 — CS7001i AW13 OR-S 45



## **Schematics**

# CS7001i AW OR-S 1 X RAD, 1 X UFH DHW, buffer and 3rd party controls



All electrical work should be carried out by a registered engineer. Wiring must comply with the latest IET wiring regulations. Isolate the mains electricity supply before starting any work and observe all relevant safety precautions. Refer to all relevant product installation manuals for safety and installation instructions. Whilst it is always our intention to fully assist, it is essential to recognise that all information given by the company is provided in good faith and based upon the information available. Connection labels may not match those of the products installed on site. We recommend that advice should always be checked with your installer, electrician or the manufacturer of the product in question. Consequently, the company cannot be held responsible for any liability relating to the use or repetition of such information or part thereof. In addition, whilst making every reasonable effort to monitor the performance and quality of our supply, installation and service network, we do not accept responsibility for the workmanship or operation of any third party company.

# **Technical data**

CS7001i Technical data	CS7001i 5kW	CS7001i 7kW	CS7001i 9kW	CS7001i 13kW	CS7001i 17kW
Part number (outdoor unit)	8 738 210 255	8 738 210 256	8 738 210 257	7 738 602 089	7 738 601 998
Part number (indoor unit)	7 738 602 107	7 738 602 107	7 738 602 107	7 738 602 108	7 738 602 108
Energy efficiency class (35°C)	A+++				
Energy efficiency class (55°C)			A++		
Coefficient of performance (COP) at +7/W35	4.69	5.31	5.02	4.68	4.87
Seasonal coefficient of performance (SCOP) (35°C)	4.41	4.77	4.57	4.6	3.35
Seasonal coefficient of performance (SCOP) (55°C)	3.22	3.43	3.44	3.38	2.85
ERP sound power at a distance of 1m dB(A)	39	39	40	47	45
Refrigerant type			R410A		
Compressor type		Tw	in rotary compres	ssor	
Power supply - outdoor unit	230V 1N AC 50Hz 400V 3N 50Hz				400V 3N AC 50Hz
Electric booster heater (standard)			Yes		
Working outdoor temperature range (heating)			-20/35°C		
Heating power at A-7/W35*	4.7	5.93	6.21	11.5	13.02

Hybrid indoor unit	Hybrid AWS 8 738 808 679
Compatible with (heat pump)	5kW (8 738 210 255), 7kW (8 738 210 256), 9kW (8 738 210 257)
Dimensions (HxWxD mm)	706 x 350 x 246
Weight (kg)	18
Connections	22mm copper(22mm copper to 3/4" MBSP fittings supplied)
Sound pressure level (dBA)	36
Maximum operating pressure	3 bar
Ingress protection	IPX1D
Heat pump switching	Bosch EMS
Boiler switching	230V
Boiler type	Up to 32kW for heating

# **Parts and accessories**

Accessories	Part number
3-way valve (22mm)	8 738 201 412
3-way valve (28mm)	8 738 201 411
CANbus cable 2x2x0.752 15m	8 738 206 183
CANbus cable 2x2x0.752 30m	8 738 206 184
CR10H Controller	7 738 112 314
MM100 Mixer (multi-zone controller)	7 738 110 140
Heating cable CSC/TS 2m/30W/230V	7 719 003 296
Heating cable CSC/TS 3m/45W/230V	7 719 003 297
Heating cable CSC/TS 5m/75W/230V	7 719 003 298
Assembly INPA hose	8 733 716 993
Bosch CR10H (room thermostat)	7 738 112 314
Bracket Kit for MM100	8 738 205 073
Dew point sensor	7 747 204 698
Sound hood 5-9kW (front)	8 733 709 284
Sound hood 5-9kW (back)	8 733 709 037
Sound hood 13-17kW (front)	8 733 709 289
Sound hood 13-17kW (back)	8 733 709 042
Alarm buzzer	8 738 206 696
50l Buffer vessel	7 716 161 061
120l Buffer vessel	7 735 500 777
Green Storage WB Range Heat Pump Cylinder 150	7 733 601 189
Green Storage WB Range Heat Pump Cylinder 180	7 733 601 333
Green Storage WB Range Heat Pump Cylinder 210	7 733 601 334
Green Storage WB Range Heat Pump Cylinder 250	7 733 601 335
Green Storage WB Range Heat Pump Cylinder 300	7 733 601 336
Pump Group HS25/6 s BO	7 736 601 142
Pump Group HS25/6 BO	7 733 601 144
Pump Group HSM25/6 BO	7 733 601 148
Pump Group HS25/6 MM100 BO	7 733 601 151
Pump Group HSM25/6 MM100 BO	7 733 601 155
Optional accessories available directly from merchant	
Rubber feet	See merchant
UV and frost protection pipe insulation	See merchant

## **Training**

#### Ready for a heating revolution?

Wherever you are in your low carbon heating journey, from starting out to adding to your heat pump expertise, we can support you.

Heat pumps should only be installed, brought into operation and maintained by a competent professional.

#### Start your journey with us

Becoming MCS certified is a mark of your excellence as an installer. We're here to support you with our range of MCS courses including:

- ▶ Water regulations certification (WRAS) course
- ► Level 3 Award Low temperature heating and hot water systems in dwellings
- ► Level 3 Award RQF installation and maintenance of air source heat pump systems

Our product training courses will help you get hands-on experience and understand all the features and benefits, specification, installation, and servicing.

#### Not MCS certified?

We can support you with unlocking government grants and extended guarantees.

If MCS isn't right for your business right now, you can use our third party MCS umbrella scheme - who will handle the design, training and MCS accreditation paperwork to enable your customer to apply for government grants.

Contact our pre-sales team to find out more: **0330 123 3366.** 



Scan to start your training:

worcester-bosch.co.uk/eacademy

## **Get in touch**

#### **Sales**

Tel: 0330 123 9669

Email: sales.bosch@uk.bosch.com

#### **Technical Helpline (Pre & Post Sales)**

Tel: 0330 123 3366

Email: technical-advice@uk.bosch.com

#### **Spare Parts**

Tel: 0330 123 9779

Email: spares.mailbox@uk.bosch.com

#### **Worcester Bosch**

Cotswold Way Warndon Worcester WR4 9SW

worcester-bosch.co.uk

Calls to and from Bosch Thermotechnology Ltd may be recorded for training and quality assurance purposes. Worcester Bosch is a brand name of Bosch Thermotechnology Ltd. This brochure is accurate at the date of printing, but may be superseded and should be disregarded if specification and/or appearances are changed in the interest of continued improvement. The statutory rights of the consumer are not affected.

## **Share**

We would love to see your installations!

- (f) Worcester Bosch Professional
- (©) @WorcesterBoschProfessional
- (X) @WorcesterBosch
- **in** Worcester Bosch
  - Worcester Bosch Group